

Quarterly Report Q3 2018

December 6, 2018

Chief Constable Del Manak

Highlights

- CommunityEngagementEfforts
- □ Crime Prevention
- Operational Update
- □ Emerging Issues
- □ Additional Data



Community Engagement Efforts

- □ 88 community meetings
 and 29 community events
- □ Highlights:
 - Canada Day
 - Pulling Together Canoe Journey
 - Greater Victoria Pride Parade
 - India Mela
 - VicPD Watch Commander's Open House



Crime Prevention

- □ Crime Watch
- □ Block Watch
- □ Public Information Campaigns



Operational Update

- $\hfill\Box$ Strategic Operations Council
 - □ Intelligence Group
 - Bait Bike Deployments
 - Operation "Fentanyl Focus"
 - Mental Health/Disorder Group
 - Early Warning System


Operational Update

Important files in Victoria this quarter:

- □ Home Invasion
- □ Firearms and Drugs Pandora
- □ Theft / Robbery
- □ Orca Chief Protest

Emerging Issues

- Legalization of Cannabis
- □ Early Warning System
- □ Methamphetamine



Crime Rates (VicPD's Jurisdiction)


Criminal Code Offences (Excluding Traffic)


Rate per 100,000 population

2008	14,071	2013	9,240
2009	13,525	2014	10,201
2010	13,869	2015	11,249
2011	11,575	2016	10,297
2012	10,181	2017	10,070

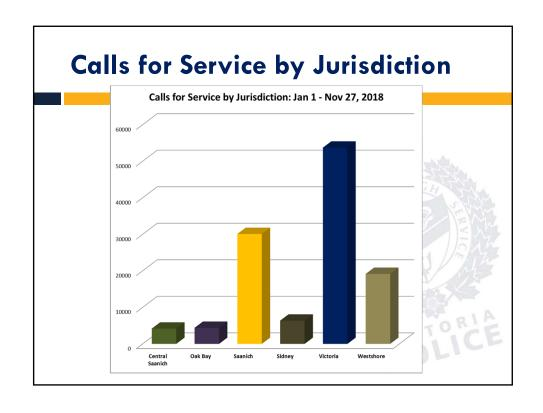
Source: Statistics Canada

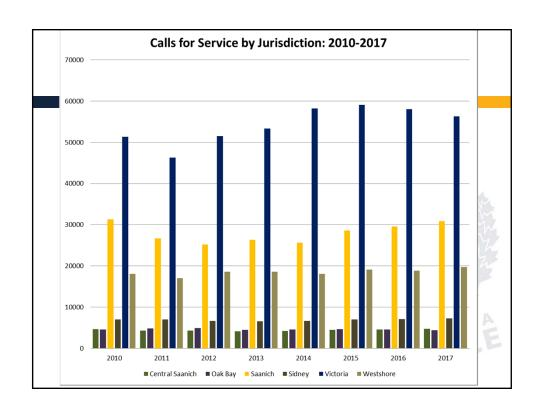






	Crime Severity Index			
VicPD's	Victoria Census			
<u>Jurisdiction</u>	Metropolitan Area			
160	87 MROUGH			
133	73			
126	71			
103	59			
114	62			
139	72			
120	64			
114	62 CTOR			
	Jurisdiction 160 133 126 103 114 139 120			





Cst. Ian Jordan End of Watch: April 11, 2018



